

Lifestyle Log

Lifestyle Log

Instructions for the Lifestyle Log:

Being aware of your habits is the first step in making a change in your lifestyle. Keeping track of your habits in your Lifestyle Log will make it easier for you to lose weight and develop a new, healthy lifestyle.

What to do each day:

Put the date at the top of the daily "Food Monitoring" page and check off the day of the week you are recording.

Record all meals, snacks, and drinks – including:

- time of day
- description of the food or drink (include all ingredients if it is a Combination Food)
- amount (in cups, tablespoons, slices, ounces, etc.)
- calories (using food labels and the Food Reference Guide)
- number of RED food servings you ate (using the Food Reference Guide)

Add up your calories and RED food servings in the TOTAL boxes at the bottom of the daily "Food Monitoring" page.

On the next page, record GREEN physical activity by:

- writing down the start and stop time
- writing down which GREEN physical activity you did
- crossing off the picture for every 10 minutes that you did it
- adding up the total number of minutes you were physically active

If you used your pedometer today, record the number of steps you took. Remember to reset your pedometer each day. Write down your family meeting time.

You will keep track of specific goals that you and your PAL discuss in the "Special Goals" section.

Have your parent or guardian sign your Log.

At the end of the day:

Transfer daily TOTALS from your daily logging to the "Totals for the Week" page, including:

- Calories
- RED food servings
- Minutes of GREEN Physical Activity
- Family meetings
- Special Goals (if needed)

What to do each week:

On the "Totals for the Week" page, add up the totals for:

- RED food servings
- Minutes of GREEN Physical Activity
- Family Meetings
- Special Goals (if needed)

Each week, your PAL will help you set daily goals for calories, RED food servings, minutes of GREEN physical activity, and family meetings. Write down how many days you met these goals on your "Totals" page.


Your PAL will review the information in your Lifestyle Log with you. Your PAL will record your weight at each session and sign your Log.

Date	e:							
Su	nday 📃 Mo	onday	Tuesday	Wedne	esday 📃 1	Thursday 📃	Friday S	aturday
	Food M	lonito	ring:					
	Time	Food	-			Amount	Calories	RED servings
		<u> </u>						
		<u> </u>						
		<u> </u>						
		<u> </u>						
		<u> </u>						
		<u> </u>						
		<u> </u>						

Totals:

Fill in each activity and draw an "X" on a 🌾 for every ten minutes you did it!

Start Time Stop Time Activity

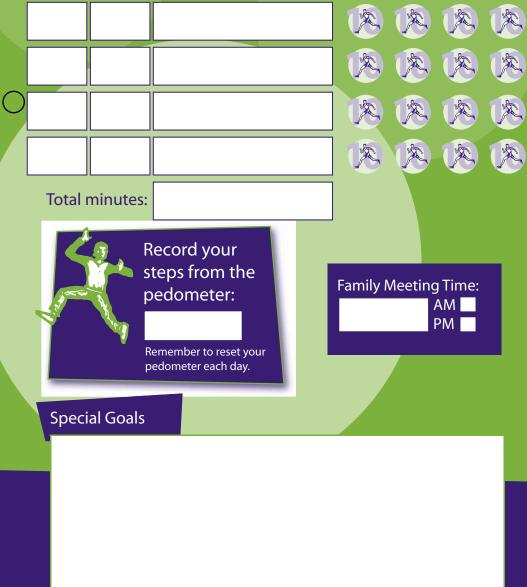


Sunday	Monday	Tuesday	Wednesday	Thursday	Friday	Saturday
				<i>`</i>	<i>`</i>	<i>`</i>

Time	Food	Amount	Calories	RED servings	
				1	
				╏────┤	
				1	
				<u> </u>	
				i	
				1	
				i	
				1	
				i	C
				╟──┤	
		Totals:			

Fill in each activity and draw an "X" on a K for every ten minutes you did it!

Start Time Stop Time Activity

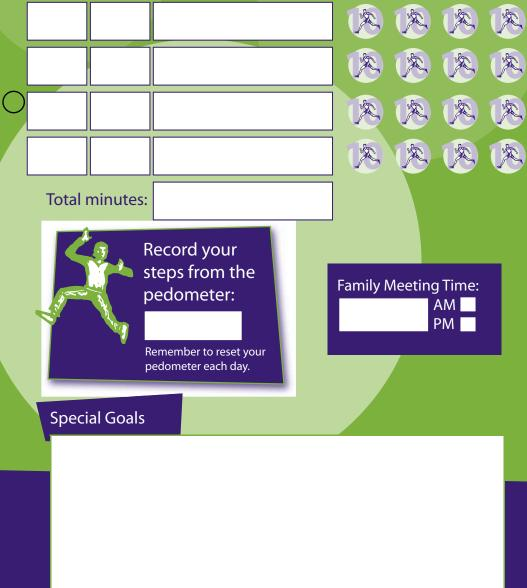


Sunday	Monday	Tuesdav	Wednesday	Thursday	Friday	Saturdav

Time	Food	Amount	Calories	RED servings	
				1	
				╏────┤	
				1	
				<u> </u>	
				i	
				1	
				<u> </u>	
				i	
				1	
				i	C
				$\left \right $	
		Totals:			

Fill in each activity and draw an "X" on a K for every ten minutes you did it!

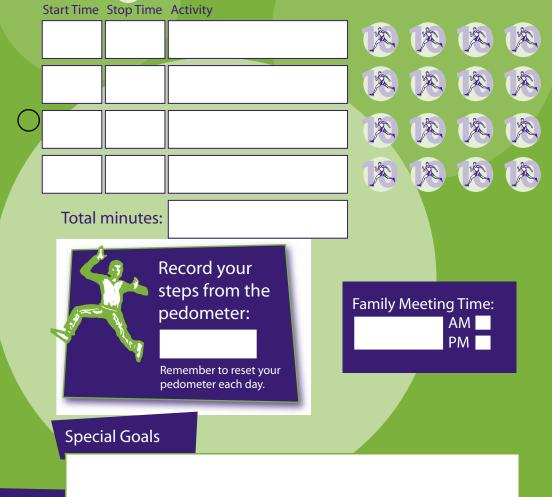
Start Time Stop Time Activity



Sunday	Monday	Tuesday	Wednesday	Thursday	Friday	Saturday
						our and y

Time	Food	Amount	Calories	RED servings	
				i — I	C
					(
		Totals:			

Fill in each activity and draw an "X" on a for every ten minutes you did it!

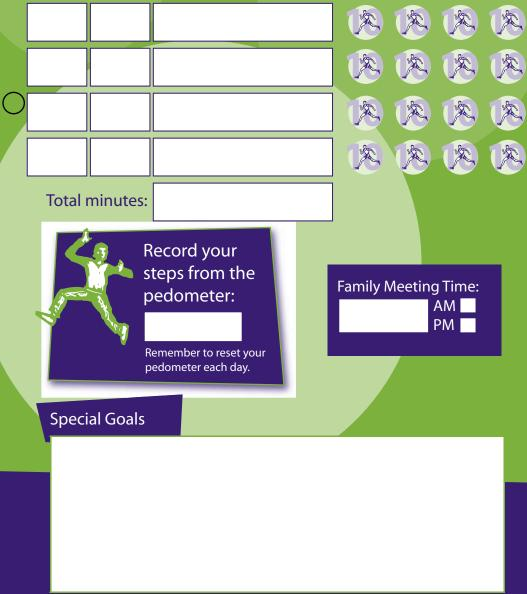


Sunday	Monday	Tuesday	Wednesday	Thursday	Friday	Saturday
				<i>`</i>	<i>`</i>	<i>`</i>

Time	Food	Amount	Calories	RED servings	
					l.
					C
					(
		Totals:			

Fill in each activity and draw an "X" on a K for every ten minutes you did it!

Start Time Stop Time Activity

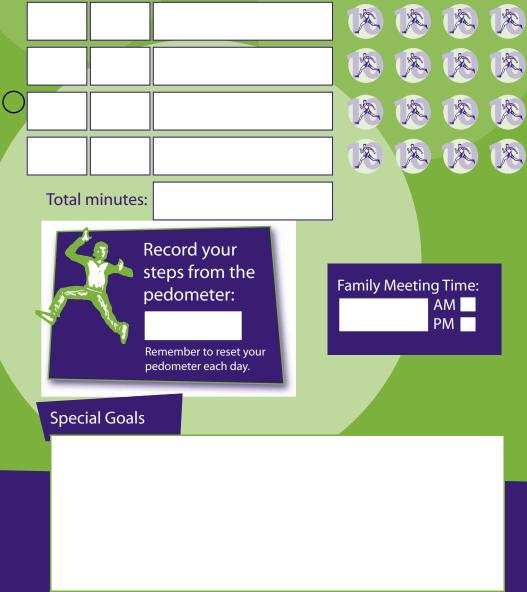


Sunday	Monday	Tuesday	Wednesday	Thursday	Friday	Saturday
				<i>`</i>	<i>`</i>	<i>`</i>

Time	Food	Amount	Calories	RED servings	
					l.
					C
					(
		Totals:			

Fill in each activity and draw an "X" on a K for every ten minutes you did it!

Start Time Stop Time Activity



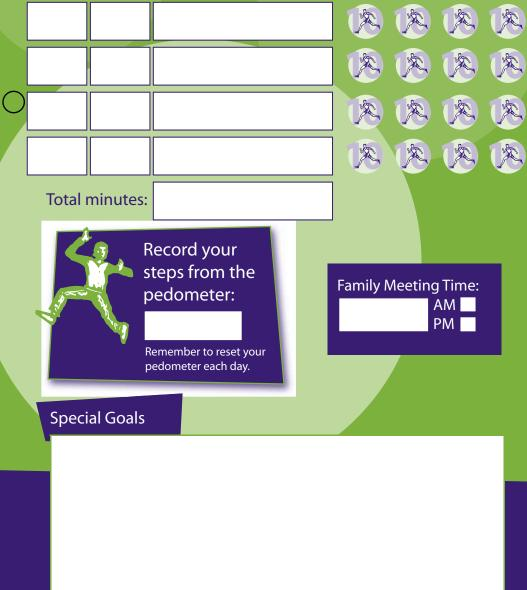
(14)

Sunday	Monday	Tuesday	Wednesday	Thursday	Friday	Saturday
				<i>`</i>	<i>`</i>	<i>`</i>

Time	Food	Amount	Calories	RED servings	
			L		
					(
		Totals:			

Fill in each activity and draw an "X" on a K for every ten minutes you did it!

Start Time Stop Time Activity

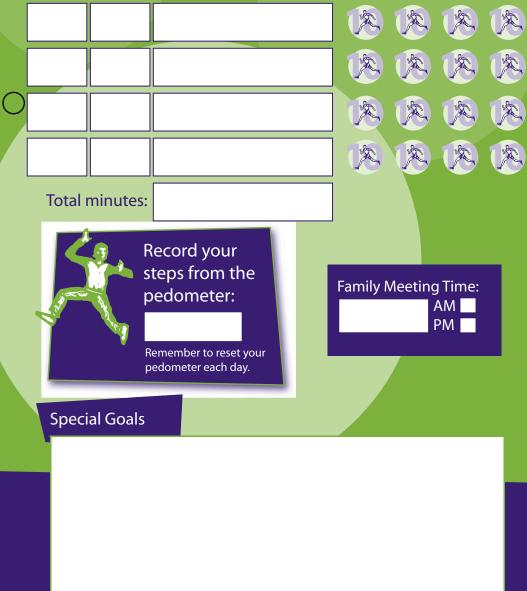


Sunday	Monday	Tuesday	Wednesday	Thursday	Friday	Saturday
_ /		- /		_	_ /	

Time	Food	Amount	Calories	RED servings	
					l.
					C
					\mathcal{C}
		Totals:			

Fill in each activity and draw an "X" on a K for every ten minutes you did it!

Start Time Stop Time Activity

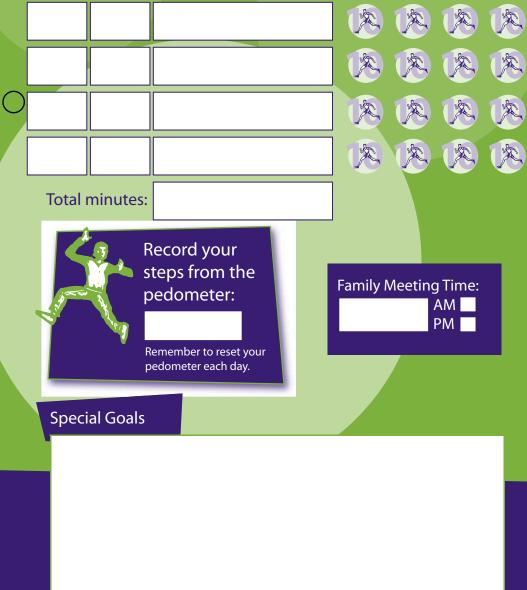


Sunday	Monday	Tuesday	Wednesday	Thursday	Friday	Saturday
_ /		- /		_	_ /	

Time	Food	Amount	Calories	RED servings	
				i	
				i	
				i	
					C
				{ 	
		Totals:			

Fill in each activity and draw an "X" on a K for every ten minutes you did it!

Start Time Stop Time Activity

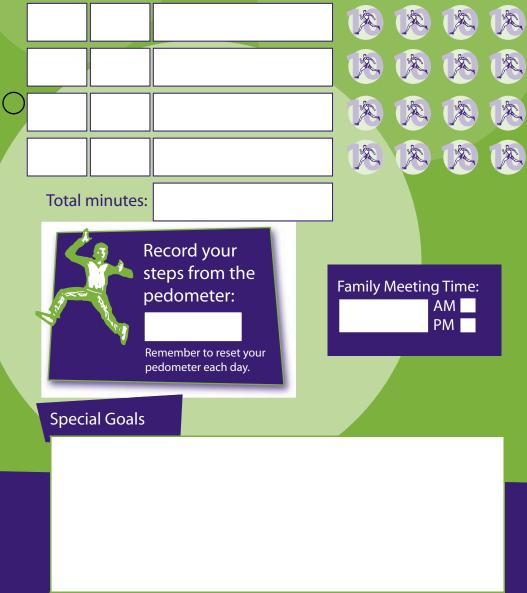


Sunday	Monday	Tuesday	Wednesday	Thursday	Friday	Saturday
		_ `			_ /	

Time	Food	Amount	Calories	RED servings	
				i —	C
				i	
				i — I	
				i	
			L		
					(
		Totals:			

Fill in each activity and draw an "X" on a K for every ten minutes you did it!

Start Time Stop Time Activity




Sunday	Monday	Tuesdav	Wednesday	Thursday	Friday	Saturdav

Time	Food	Amount	Calories	RED servings	
					l.
					C
					\mathcal{C}
		Totals:			

Fill in each activity and draw an "X" on a K for every ten minutes you did it!

Start Time Stop Time Activity



Totals for the Week

Da	te	Cal	Calories		ED /ings	Minutes of GREEN Physical Activity		Family Meeting		Spec Goa	ial Is
╞											
F											
F											
Ē											
Ŀ											
F											
F											
		1	otal:								
			Calo	ries	RE Serv		GRI Phy	tes of EEN sical ivity	Far Mee	nily eting	
	My daily go	als:									
	Number of o I met my go										
	Weight char since last se		(Filled in	by PAL)							
24)	PAL sign	nature	:								